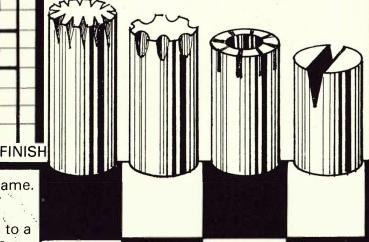


Doug Kincaid Peter S. Coles HULTON

MAKING YOUR OWN GAMES

You can design and make your own games. Here are some games which are quite easy to make for yourself.

Some suggestions here may help you to think of other ideas.



CHESS

Individual chess pieces can be made using dowel rod.

The different pieces can be sculptured using a drill, saw, and files of assorted shapes.

A chess board can be made from squares of black and white card stuck on to a base board.

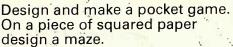
CONCENTRATION

Mark out a piece of wood like this for the base.

With a counter-sink drill make holes large enough to hold a marble.

You will need 32 marbles.

The object of the game is to 'jump' over and 'take' as in the game of draughts. Try to continue until only one marble is left.




START

POCKET GAMES

Paste the finished design on to a piece of hardboard cut to the same size.

Build up the walls with thin strips of balsa wood.

A small ball bearing or bead may be used to run through the maze. A piece of clear plastic can be used to enclose your pocket game.





Science in a Topic SPORTS TIMNAL GAMES

Doug Kincaid Peter S. Coles Designed & Illustrated by John Hill



HULTON

© 1981 Doug Kincaid & Peter S. Coles ISBN 0 7175 0885 4

First published 1981 Hulton Educational Publications Ltd. All rights reserved. No part of this publication may be reproduced, stored in a retrieval system, or transmitted in any form or by any means, electronic, mechanical, photocopying, recording or otherwise without the prior written consent of the copyright holder.

(Phil

Science in a Topic SPORTS AND GAMES

About this book

This book is different from most others because:

1. It is not complete, but only part of a study – the science part. There will be a need to use many other books to find out about other aspects of the topic – history, geography...

2. It will not tell you information but will only ask you questions and suggest ways that you might find the answers for yourself. Many of the suggestions were some children's ways of trying to find an answer – you may have better ideas.

3. It is hoped that arising from these questions other questions will occur to you – do pursue these. (Your own questions and the ways you find to answer them are really the most important.)

4. You do not need to work through the book in the order set out; the sections of work can be done in the order that you wish.

5. There is no need to complete all of one section. If the work becomes harder as you progress through a section, see how far you can go.

NOTE: Black panels with rounded corners represent rather more difficult work.

5			tak	
	F _		D D'A	<u> </u>
			Al and a second se	
	CONT	ENTS		

1	SPORTS AND GAMES	5
	Sports and Games in the Past	6
	Sports and Games in Other	
	Lands	7
	Surveys on Sports and Games	8
2	BALLS AND GAMES	9
	Bouncing Balls	10
	Throwing and Catching	12
	Left Hand, Right Hand	13
	Hit and Miss – Collisions	14
	Rolling Balls	15
	The Inflated Ball	16
3	PITCHES AND PLAYERS	17
	Football Skills	18
	Shots and Saves	19
	Quick Thinking	20
	Rugby	21
	Netball and Basketball – Shape	
	and Size in Sport	22
	Keep Off the Grass	23
4	STICKS, BATS AND RACQUETS	25
	Hitting the Ball	26
	Swinging and Spinning	
	 Cricket 	27
	Squash	28
	Table Tennis Balls	30
	Off the Racquet – Elasticity and	
	Tension	31
	Badminton	32

5 WATER AND WINTER SPORTS Swimming	5 33 34
For Swimmers Only	35
Boats and Breezes – Sailing	36
Skis and Skiing	37
The Ski Jump	38
6 RUNNING AND JUMPING	39
Runs and Walks	40
Jumps and Jumping	42
Tired and Weary	44
Puffing and Blowing	46
7 LIFT, THROW AND BALANCE	47
Throws, Throwing and	
Throwers	48
Muscle Power	50
Skeletons and Strength	51
Gymnastics	52
8 SPORTS ON WHEELS	53
Cycling	54
Motor Racing	55
Dragster Racing	57
Roller Skating	58
9 INDOOR GAMES	59
Dice Games	60
Word Games	62
FLOW CHART	63
SOME BOOKS THAT WILL HELP YOU	64
100	04

SCIENCE IN A TOPIC SERIES

by Doug Kincaid, County Staff Advisory Teacher, Science, Buckinghamshire, Team Member Schools Council 'Learning Through Science' Project. Peter S. Coles, B.Sc., Chief Adviser, Berkshire.

Other Titles: Ships Houses and Homes Clothes and Costume Communication Food Moving on Land Roads, Bridges and Tunnels In the Air

Published by Hulton Educational Publications Ltd., Raans Road, Amersham, Bucks. Printed and bound in Hong Kong by Wing King Tong Co. Ltd.

Think of as many sports as you can.

SECTION

MANY STATIS

Name the team games. Name sports where only two compete. Name sports on wheels. Name sports that use animals. Which are the winter sports? Which are the water sports?



What is your favourite game? Which do you watch? Which do you play? Are you a sports fan?

Now make an *A B C of Games* List as many of these as you can under each letter, e.g.

- A Athletics Archery Aikido Autocross Angling
- B Bridge Billiards Backgammon Badminton Baseball Bowls Boxing

XYZ – Yacht Racing

You could do some historical research into sports and games.

SPORTS AND GAMES IN THE PA

Find out about the Greeks, the first Olympic Games and the story of the Marathon.

A study of Roman times will tell you of chariot-racing and gladiators.

You could research the origin of the hunting sports and of hawking and falconry.


You may think some of the pastimes very cruel. Cock-fighting and bear-baiting were once very popular sports. Discuss 'blood sports'. What does your group think about fox-hunting, fishing, hare-coursing and bullfighting?

Trace the story of one sport. Find out when and where it started. What changes have taken place in the equipment and the dress worn by the players? Find out how the rules have changed with time.

6

SPORTS AND GAMES IN OTHER LANDS

Many countries have national sports and games. Match the national sports to a world map. Many games have spread to other parts of the world. Where were the games in the pictures on this page first played?



Weather and climate can affect the games that are played. Why is cricket played in England only during the summer? Why is December all right for cricket in Australia? Why can major skiing events only take place in certain countries?

How do your games and pastimes change with the seasons? Do you have a season for:

-marbles

- -five stones
- -sliding
- -skipping
- -conkers?

Can you find reasons why these games start when they do?

SURVEYS ON SPORTS AND GAMES

How do people spend their spare time? Make a survey.

Find out which is the most popular activity:

- for girls - for boys

- for grown-ups

Compare younger and older girls and boys.

Ask your parents and grandparents what games they played.

Are there games that are no longer played? What games or sports are new?

What are your local sports facilities? Where are they? Make a map of your area. Mark where these facilities are, e.g. swimming pool, sports centre, tennis courts, athletics track, playing fields, golf course, riding school, skating rink... What other sports facilities would you like? Where would you site them? Why?

BALLS AND BALL GAMES Name the games that use these balls.

Name the games that use these balls.

Find out all you can about these ball games.

haxed?

Tennis Real tennis Pelota Croquet Polo Bowls Squash Billiards Rugby Lacrosse


Which of the games have famous players? Name them. All these games use a ball. What else is needed to play? Where are the games played? What special name is given to the playing area? When and where were they first

Make a collection of balls.

- of different sizes
- of different makes
- of different materials
- of different prices
- hollow balls and solid balls.

This will make an interesting collection. You will also need it for experiments.





BOUNCING BALLS



Look for a pattern. A graph may help. Plot your results.

Use your ball collection.

Which balls bounce best?

Guess before you start your tests.

Say what you think will happen.

Arrange the balls in order. Number them from best to worst.

Now test them.

Make your test fair. Think about the dropping height.

Ball	Bouncing Height

The bounce height may be difficult to measure.

Scientists often find that they need to take more than one reading.

Does the dropping height change the bounce height?

Ball	Dropping Height	Bouncing Height
	1/2 m	
	1m	
	2m	

Dropping Height

The higher you raise a ball the more **energy** you give it. This energy is called **potential energy**. **Potential energy** in this case is energy stored because of the height above the ground.

3m

Calculate the **potential energy** you gave the ball at different heights.


- 1 Find its weight. (Use a force meter.)
- 2 Lift the ball from the ground.

Its potential energy is: distance lifted × force (in metres) (in no

× force used (in newtons) = **energy** (in joules)

Bounce Height

5



BOUNCING BALLS

Drop the balls on to different surfaces.

Does this change the pattern?

Ball	Surface	Bounce Height
	concrete	
	wood floor	
	grass	
	P.E. mat	
	carpet	

How do balls bounce?

- 1 Rub some chalk on the floor.
- 2 Place a rubber ball on the chalk. Look at the mark.
- 3 Bounce the ball on the chalk.
- 4 What do you see on the ball?

Does this help to explain bounce?





A surface can help bounce.

Try a ball of plasticine on some foam rubber or plastic.

What happens?

THROWING AND CATCHING

Throwing and catching are important skills in ball games.

Do some ball-catching experiments. (You could do some of this during your P.E. lessons.)

Stand two people 5m apart. Throw a ball to each other:

- catch with both hands
- catch with the right hand
- catch with the left hand.



Record the catches and drops for ten tries.

N			
Name	Both hands	Right hand	Left hand
	JJJJJJJJJ <i>J</i>	\	* / * / * * * * / * /
		show any pat Do you find th (You will need of each pair to Extend your e Does the kind difference to t Try: – a cricket b – a large pla – an airflow	handers anders g children people. cpect the results to terns? he pattern you expect? d to test more than one o make sure.) experiments. of ball make any he results? hall plastic ball plastic ball of contable tennis) ober ball

LEFT HAND, RIGHT HAND



Look at your results.

How did the right-handed people get on using their left hand?

How did the left-handed people get on using their right hand?

Try some other tests using each hand.

- 1 Throw bean bags into a bucket from 5m.
- 2 Write a sentence with each hand. Compare the writing.
- 3 Use a bat and ball. Keep the ball in the air using each hand.

When can it be an advantage to be left-handed?

Is it ever a disadvantage?

Are there things made that are not suitable for left-handers? Think about tools, scissors, etc.

How many in your school are left-handed?

What fraction is this of the whole school?

Collect information about sports stars.

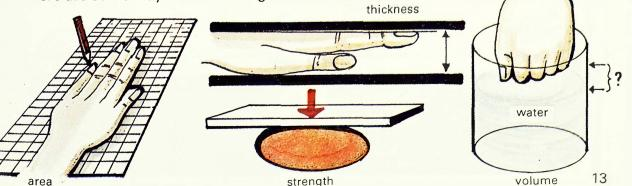
Is the fraction similar?

Is there a difference between a person's two hands?

Is the hand which is mostly used:

- bigger
- thicker
- stronger?

Here are some ways of measuring hands.



HIT AND MISS - COLLISIONS

The billiards or snooker player aims to make one ball hit others.

Sometimes a player uses a bounce from the side 'cushion'.

The squash player also uses rebounds.

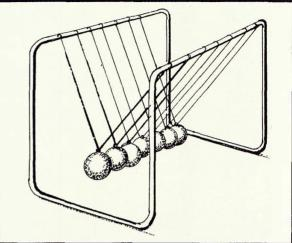
The golfer aims to hit the ball a long way.

The croquet player tries to make collisions.

Learn about energy patterns during collisions.

Here is a scientific toy. It is called a 'Newton's Cradle'.





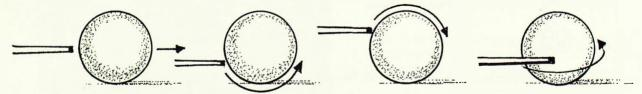
This group made their own.

They used marbles and a curtain rail.


You could do this. First take one ball to the top. Observe what happens on collision. Repeat with 2 - 3 - 4 balls which you let go from the top.

The work on page 10 is about potential energy. This may help you understand these collision patterns.

Try to use a billiards table. You could investigate cueing the ball in different ways.



You could also investigate rebound angles.



ROLLING BALLS

In some games the players have to roll the balls.

The bowls player tries to roll the *wood* as near the *jack* as possible.


The billiards and snooker player *cues* the ball to *cannon* and to *pot*.

The golfer putts the ball over a smooth green to *hole* in as small a number of hits as possible.

The ten-pin bowler rolls the bowl to knock down the skittles.

For smooth, true rolling, the surface must be smooth and level. The ball must be round.

Rolling balls can be made to swerve. It can be because the ball is *biased*.



The ball can also be hit in ways that will make it swerve. (See page 27.)

Experiment with rolling balls. Test and compare.

How does the size change the rolling distance?

How does the mass change the rolling distance?

How does the starting force change the rolling distance?



Γ

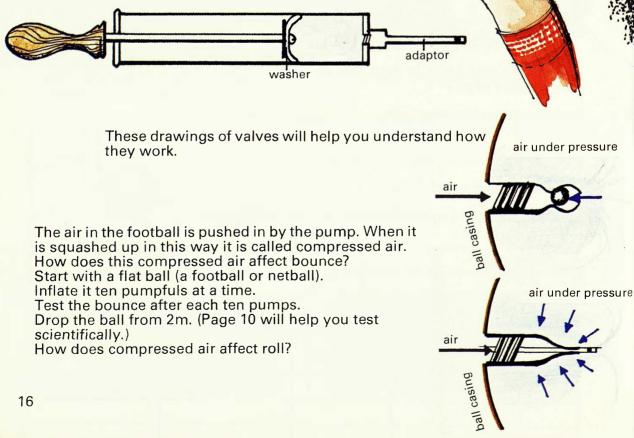
			~		
Bali	Size	Mass	Start height	Distance rolled	
					15
					1 C 1

THE INFLATED BALL

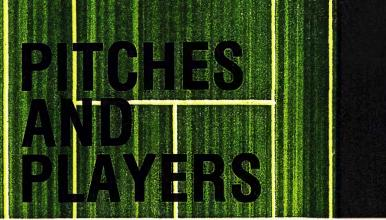
Several games are played with an inflated ball.

Two scientific ideas are used in blowing up a ball. One is a pump. The other is a valve.

Take a pump to pieces and find out how it works.







Football, rugby, netball and basketball are all team games.

The players use kicking, throwing and handling skills.

Some games allow the ball to be handled. Some allow kicking. Some allow both.

What is allowed by the rules of each game? How many players make a team?

What is the size and shape of the ball used in each game?

What special dress do the players wear?



5m

17

What is the size of the pitch? How is it marked out? Draw scale diagrams of the pitches.

It is easy to draw a right angle on a small-scale drawing.

The lines of full-sized pitches must also be at right angles.

How can these be set out?

3m

This group had learned about the Ancient Egyptians. They knew how to set out large-scale right angles. They used a special sized triangle. You try this.

Use a rope or a long tape measure. Make the sides 3m, 4m and 5m.

Use this triangle to check your own school pitches.

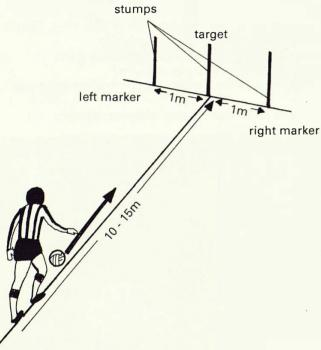
FOOTBALL SKILLS

How is your school team chosen?

Perhaps you could help, even if you are not keen on football.

Can a scientifically thought-out test help?

Here is what one group thought out to test shooting skill.





Each player has ten place kicks:

- 10 points for a hit on target.
 - 5 points for a near miss.
 - 2 points for hitting right or left marker.
 - 0 points if the ball goes outside or does not reach.

Before you start, predict what you think the scores will be. Record the points each player scores.

Test:

- the school first eleven football team
- the school second eleven football team
- a younger age group
- eleven who feel that football is not their game.

Use a chart or graph to show the results.

Shooting is not the only skill a footballer needs. Can you think out tests for:

- dribbling
- passing
- heading
- trapping
- goalkeeping

This picture shows an idea used in one school.



SHOTS AND SAVES

You need to think quickly to be good at most sports.

You need to act quickly.

A goalkeeper needs to react quickly.

A striker also has to think and shoot without delay.

Name other sports where fast reaction is important.

Where else is reaction time important? (Clue: Look at the back of *The Highway Code.*)



Does the team improve with practice? Record the times for ten goes. Which is their fastest time? What is their *average* time for the ten goes?

Try other teams and compare:

- first elevens and second elevens
- girls' teams and boys' teams
- a team of older people and a team of young people

Can you find one person's reaction time from *this* experiment?

How quickly can a team think? Try this experiment.

Let the team join hands in a circle.

How fast can a squeeze be passed round?


They could face inward, or they could face outward.

Which way is faster?

One way uses only one sense.

Two senses can be used in the other way.


Which way is the better experiment to test the reaction to the squeeze?



QUICK THINKING

The team experiment used touch. Invent an experiment that uses sight. Here is a way to do this.

Now try measuring one person's reaction time.



Will once be a fair test?

Which of you has the fastest reaction time? Compare this with the team's average.

Compare times for seeing and feeling:

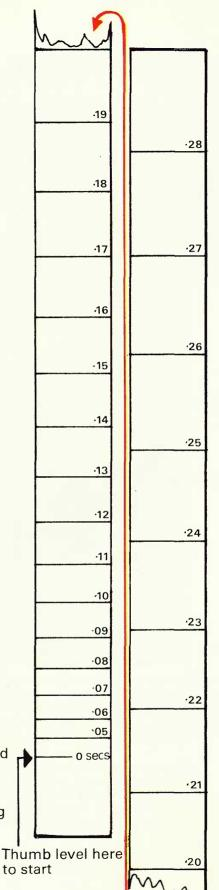
- (a) when you see the 'stick'
- (b) when the person is blindfold and the 'stick' rests gently against a finger.

Does the time when the test is done make a difference?

Test first thing in the morning. Test again before and after lunch. Test at the end of the day. Are we faster at different times of the day?

So that you can make your own 'reaction measuring stick' the markings are printed on the edge of the page.

This will measure in hundredths of a second.




RUGBY



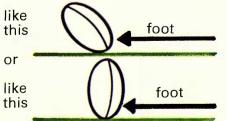
In 1823 the rules were broken during a football match at Rugby School. A boy named William Webb Ellis picked up the ball and ran with it.

This plaque records how rugby football started.

The new game needed a different ball. So the first rugby ball was made at Rugby. A modern ball has this shape and size.



Which ball can you kick further? A rugby ball can be placed –



Does this placing make any difference? Kick each. Compare distance and direction.

In rugby you pass the ball. It must not be passed forward. Try these experiments:

- 1 use a rugby ball
- 2 use a soccer ball.
- Run with the ball.

Swerve to the left of the defender. Pass the ball left and back to hit the target.

Try again, swerve right and pass back to hit the target.

Try with each of the balls.

Record hits, near-misses and misses.

Award points for each.

In which direction do you pass more accurately?

Is the rugby ball better for passing?

In rugby the ball can be kicked forward. Try these experiments:

1 use a rugby ball


2 use a soccer ball.

NETBALL AND BASKETBALL – SHAPE AND SIZE IN SPORT

How do shape and size help us in some sports?

Is it an advantage to be tall when playing netball or basketball? Do tall players make better shooters?

Choose ten tall players and ten short players.



Let them have ten shots each. Record the score for each team.

Nar	ne	Tall or S	Short	Score]
				TER	3
- 0	00	RA	ARA	MAG	A
DRA	MA	AFAL	MI		
ANT.					TT }
		ť // \/ //	15745	1/ 1/ 15	$\left \right ^{*}$
			H H H	HHH	H

Now grade ten players by size.

Let these have ten shots each. Record their scores.

Name	Height	Score

Does height mean more goals or baskets scored?



Find out more about shape and size in sport.

Collect pictures af sportsmen and sportswomen. Make a display of players grouped by their sports. Study their build. Can you see any patterns?

Some suggestions:

- weightlifters and shot putters
- high jumpers
- basketball players
- jockeys
- boxers and wrestlers
- swimmers

KEEP OFF THE GRASS

'The match is cancelled owing to the bad condition of the pitch.'

'The goal area is just a bare mud patch!'

Why does a goal area become so bare? Is it trampled on much more?

Check a match.

Record how many players are in each area. Try to do this every two minutes.

If twelve friends do the recording, they could take one area each.

Is there any link between your numbers and the state of the pitch?

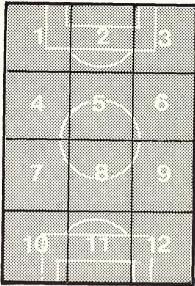
The grass of pitches, courts and greens is very important to the games.

What happens if we trample on grass?

What happens if we take no notice?

Compare two grass strips.

the south of the souther whe One kept free from wear



And the second s

How much of each strip is bare? Count the numbers and sorts of plants on each strip. Measure the heights of the plants.

Check and record once a week.

You could set up some controlled experiments. Test to find out:

- 1 if the kind of footwear makes any difference
 - (football boots, day shoes, plimsolls, training shoes...)
- -2 if weather makes a difference.

You will need to rope off several strips to do such tests.

All and a character and the second se	al along and a dame for the second a dame a		23 k
control kept free from wear	walked on regularly wearing different footwear	walked on only when wet	walked on only when dry

KEEP OFF THE GRASS

Why does trampling make bare patches?

Why do the plants die?

Why don't they grow again?

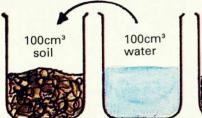
Is the soil different?

Perhaps some soil contains more air. Test to find out.

Take samples of soil from:

- a flower bed
- a grass area
- a trampled area.

Try to take the soil without disturbing the sample. A tin open at both ends will help.





Which sample has most air spaces for the water to fill up?





Which soil has most worms?

Mark out a square metre. Pour on soapy water. Count the number of worms that come to the surface. Wash them in fresh water and return them to the soil.

Experiment with the recovery of a worn patch.

Fence this off.

What can be done to speed up recovery? Some ideas you could try:

- 1 aerate the area with a fork
- 2 rake the surface
- 3 sow grass seed
- 4 use lime
- 5 use lawn fertiliser.

For any one test you will need two earth patches.

One should remain untreated as a control.

In these games the player hits a ball.

TICKS, BATS ANDRACQUETS

L. L. Labolate la lastal.

Which 'hitter' is used with which ball?

The player often tries to hit the ball a long way, hit it hard and hit it straight.

Sometimes the ball is hit from a spot.

Sometimes the ball is moving.

The ball could be thrown, bowled or hit by another player. The ball can be made to spin and swerve. Hitting it can then be more difficult.

25

Collect the balls illustrated. You will need them for experiments.

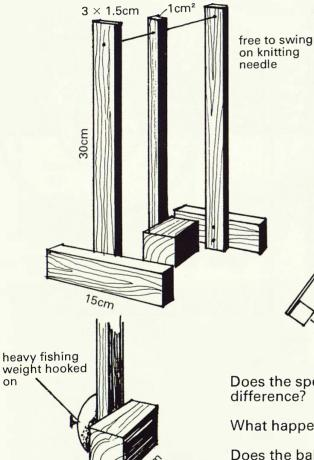
HITTING THE BALL


Cricketers, hockey players and golfers try to hit a ball.

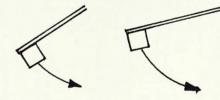
They often try to hit it a long way.

What do you think will affect how far it goes?

Make an experimental 'golf club'.







Does the speed of the club make a difference?

What happens if you use a heavier club?

Does the ball make a difference? (Test golf balls, squash balls and table tennis balls.)

Golf ball manufacturers claim that their design of ball can add to the drive distance.

3cm

The dimples can affect the flight of the ball 26 through the air. (See page 27.)



SWINGING AND SPINNING – CRICKET

An expert bowler can make a ball swerve in the air.

A bowler can spin a ball.

The seam of the ball and the way he holds it helps him to do this.

The fast bowler bowls. Picture the air rushing past the ball.

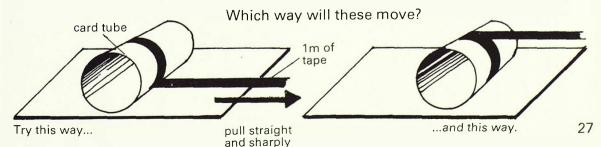
A spinning ball makes a thin layer of air spin with it.

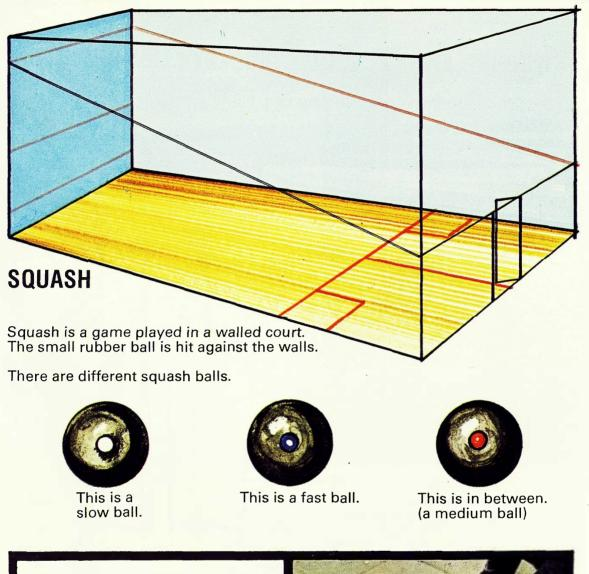
The air on top of the ball is moving faster than the air below. Fast-moving air has lower pressure. The ball will move up. (There is more about moving air and pressure in

Science in a Topic - In the Air pages 7-9.)

Here is an experiment. It will help to show how the faster air makes the ball move.

A tube is easier and safer to experiment with.





Get one of each kind.

Test and measure the bounce rebound.

Here is how one group of boys did this.





11/2 / - -

SQUASH - WARMING UP

Squash players 'knock-up'. They play a little while before starting the proper game. They say this is to warm the ball.

They say this is to warm the ball. Warm balls, they say, bounce differently from cold balls. Are they right? Test this.

Start with hot water.


Drop the ball from 2m.

Measure the bounce height.

Test the ball at 80° , 70° , 60° , 50° , 40° , 30° , 20° and 10° .

(You can alter temperature by adding cold water. Lower temperatures will need water from the fridge.)

Measure the bounce height for each temperature.





Keep the test fair. Think about the time each ball is in the hot water. Think about the dropping height. Think about the need to check the bounce height readings. Does temperature change the bounce of other balls, e.g. tennis balls?

TABLE TENNIS BALLS

Some table tennis balls are cheap.

Sports shops will charge five or six times as much for a 'three star ball'.

Are the expensive balls worth the extra?

What must the ball do?

A good table tennis ball should:

(a) be perfectly round (Test 1)

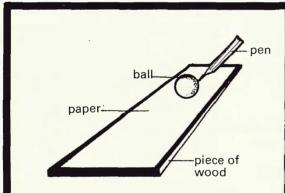
(b) bounce well and consistently (Test 2)

(c) fly true (Test 3)

(d) be tough and long lasting (Test 4)

Test the cheap and expensive balls for these qualities.

Here are some young scientists' ideas for such tests.



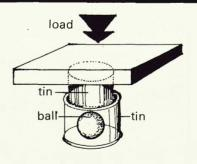
Test 1 Let the ball run down a gentle slope. Follow its path with a pen.



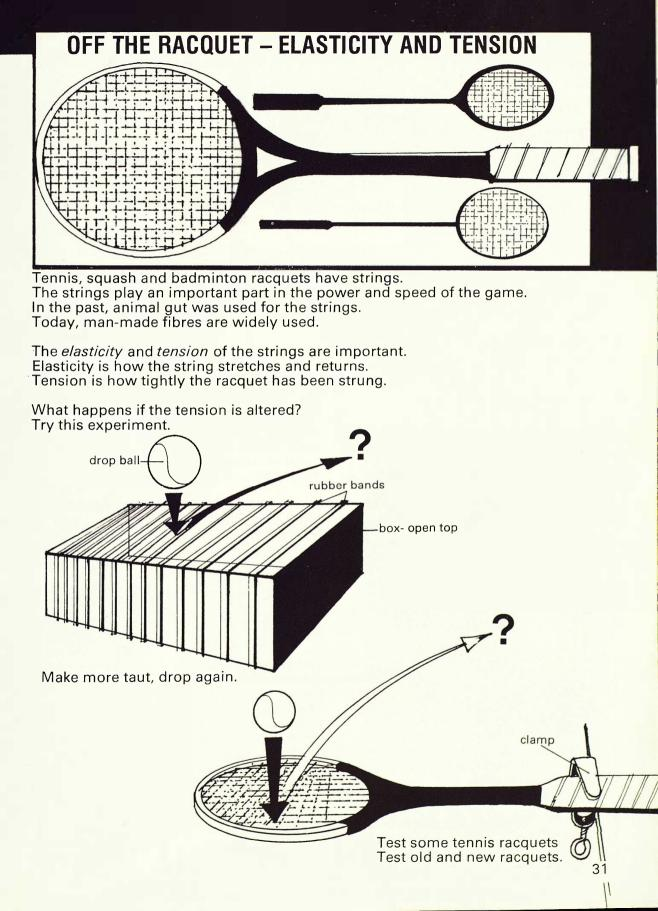
Test 3 Fire the ball along a straight line. Mark and measure its flight.



Test 2 Drop the ball. Measure the bounce height.



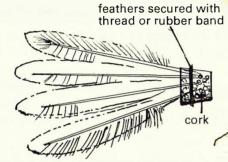
Test 4 Measure the load needed to squash the ball. (The last test!)



BADMINTON

Badminton is the one game in this section that does not use a ball. It is a shuttlecock that is hit in badminton. The first shuttlecocks were made by the Chinese, 2000 years ago. They were made from a cork and feathers.

Make a shuttlecock like this.





A modern shuttlecock has 14 to 16 feathers. These are still fixed into a cork base. Today nylon and plastic are used to make shuttlecocks. They are cheaper and last longer.

Compare your home-made shuttlecock with bought ones.

Drop them from as high as possible. Make the test fair. Time the fall. A digital watch will help.

This experiment is about things falling through air.

The shuttlecock is pulled towards the Earth. This pull is called the **gravitational** force.

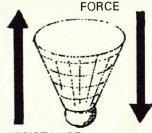
The fall is slowed down by the air. This push against the falling shuttlecock is called the **air resistance force**. GRAVITATIONAL

Investigate these forces at work with your shuttlecocks. Make them drop faster or slower. Change the forces.

You could try: - spreading the feathers

- -using more or fewer feathers
 - making it heavier
 - shortening the feathers

(Which forces will these change?)



AIR RESISTANCE FORCE

WATER AND

WATER SPORTS

Swimming is the essential skill for all water sports. You need to swim to do any water sport. Name these water sports.Learn to swim for fun and safety.

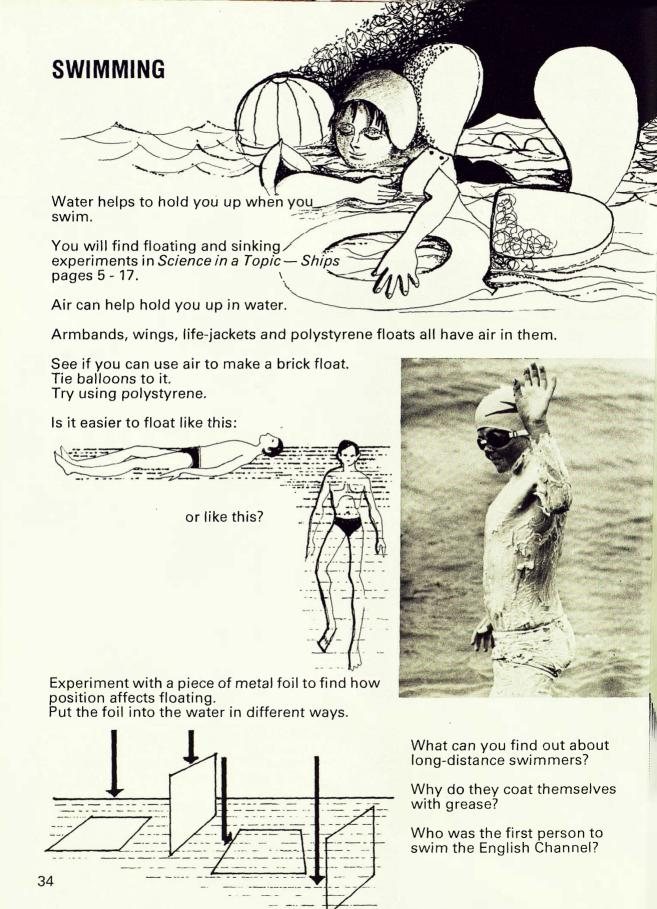
WINTER SPORTS

WINTER SPORTS Find out how fast a speed skater can travel.

What speed does a downhill skier reach? How fast does a bobsleigh travel on the ice run?

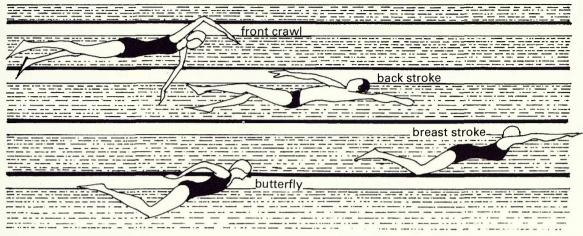
Winter sports cannot take place in all countries. There must be mountains, ice and snow. On a map mark places famous for winter sports.

SECTION FIVE



FOR SWIMMERS ONLY

There are four main swimming strokes.



Look up the 100m records for these. Which stroke is the slowest? Why do you think this is so?

How fast can you and your friends swim a length using any of these strokes?

Compare swimming with:

- 1 (a) fingers closed
 - (b) fingers open
- 2 (a) kicking fast
 - (b) kicking slowly
 - (c) hardly using the legs at all
- 3 (a) using a straight arm action(b) using a bent arm action
- 4 (a) breathing on both sides(b) breathing on one side.

You could try similar experiments with the other strokes.






Swimmers sometimes use flippers.

What difference do they make? Time a good swimmer over a length with and without flippers.

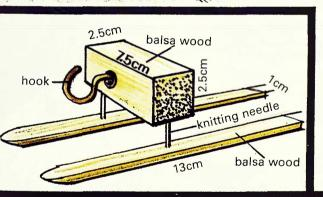
Experiments like these can help you do better in your sport.



Experiment to find how a yacht can use the wind to go in different directions.

Keel – up or down	Rudder left or right	Course direction





Pull the skier with a force meter:

- (a) with the skis straight
- (b) with the skis in 'snow plough' position.

Observe carefully.

Watch the pattern of the 'snow' tracks. Watch where the 'snow' builds up. Watch the force meter readings.

- Note: (a) the force needed to start
 - (b) the force needed to keep the skier moving.

Draw and record what happened. The skier turns by changing the weight from ski to ski. Change the load position on your model to one side. Pull and see what happens. Skiing is a sport that needs special skills and balance.


SKIS AND SKIIN

The skier needs to turn, slow down and stop, as well as skiing straight down a slope.

This model will help you to see how the skier can control his run.

Use a 5mm layer of salt in a shallow tray. This is the 'snow'.

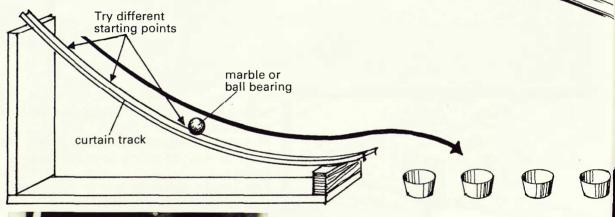
Load the skis with a 200g mass. This is the 'weight' of the skier.



THE SKI JUMP

Winter games are thrilling and fast. The ski jump is the most spectacular.

Does a heavier skier go further? You could investigate this with a piece of curtain track. The 'skiers' could be steel balls. (You will need at least three different sizes.)





38

Which 'jumps' further – a heavier or a lighter ball?

Try a ball of the same size but lighter than steel (glass - plastic).

Does starting height change distance jumped? (To be fair, use the same ball for this experiment.)

RUNNING AND **IUMPING** The Olympic motto is 'Citius, altius, fortius'.

This means 'faster, higher, braver'.

Find out:

- how fast men and women can run. - how high and how far they can jump. Look up world records. Look up Olympic records. Check your school records. What is your own record?

Make a chart that shows the differences.

Make a scale model of a running track. Find out the race distances that are run. How are these measured on the track? Find out how 'the staggers' are worked out.

SECTION

RUNS AND WALKS



What distances do sprinters, middle-distance and long-distance athletes run?

What distances did these great athletes run?

- Paavo Nurmi
- Fanny Blankers-Koen
- Roger Bannister
- Emil Zatopec
- Lassi Verin
- John Sebastian Coe.

Who was Pheidippides and what great run did he make?

Find out the rules for the walking events. What makes walking different from running?

What helps a champion athlete win:

- the length of stride
- the power of leg muscles

- determination and will to win? Experiment with your friends. Measure the length of a stride. Do this in three different ways.

1 Measure one stride length.

- 2 Take ten strides.Measure the distance covered.Divide by ten to find one stride length.
- 3 Run 25m.Count how many strides.Divide 25m by the number taken to find one stride length.

Which do you think is the most accurate way?

Who has the longest stride? Is it the tallest person? Who has the shortest stride? Is it the smallest person?

Now time them running 50m.

Record:

Name	Height	Stride length (1)	Stride length (2)	Stride length (3)	Time for 50m
Is there any pattern?					

Is the person with the longest stride the fastest over 50m?

RUNS AND WALKS

LEG POWER

Measure the push force of runners' leg muscles.

(A force is measured in newtons. Use bathroom type scales marked in these units.)

Here is how one group of young scientists did this.

Force right leg	Force left leg
ł	↓ ↓

Compare this with the running times for 50m as on page 40. Is there any pattern?





Do some timing experiments in your P.E. or games lesson.

Time how long different people take to walk 50m and to run 50m. (Remember the rules for walking events.)

Guess the time the person will take:

to walk 100m to run 100m to walk 10m to run 10m

Record your guess. Run and walk the distances. Check actual times and compare with your guesses.

lame	Walk 50m – time	Run 50m – time	100m	walk	100r	n run	10m	walk	10m	n run
	- 1110	ante	guess	time	guess	time	guess	time	guess	time
										-

JUMPS AND JUMPING

The jumper is using his muscles and his skill to overcome gravity.

All masses are pulled towards each other. The Earth is a very large mass. We are near to it. The Earth pulls us towards its centre. This is called **gravity**.

Who are the best jumpers?


Are they tall, long-legged people?

Are they small light people?

Does heaviness make a lot of difference?

Experiment first to compare height jumped with personal height.





Mark the highest point that can be reached, standing.

Jump as high as possible. Mark the highest point reached.

Measure these heights and find the difference between the two.

Height of person	Reaching height	Jumping height	Distance between
	 	1 8	

Look at the measurements. Is there any pattern?



Experiment to see if the jumping distance can be increased.

- 1 Jump without using the arms at all.
- 2 Use the arms to help the jump.
 - (a) swing the arms forward on take-off
 - (b) try holding dumb-bells (or some other weights)
- 3 Try making the jumper clear a cane about 0.5m in front.

JUMPS AND JUMPING

Now see if heaviness makes a difference to jumping.

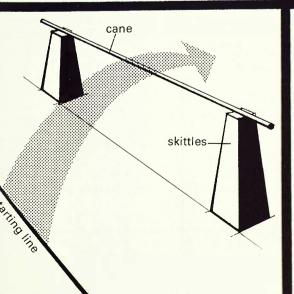
Stand with toes on a starting line.

Do a standing jump.

Record:

Name	How hea∨y	Distance jumped





Read and find out more about jumps and jumpers:

- 1 What are pole vaulters' poles made of?
- 2 What is the Western Roll and an Eastern Cut-Off?
- 3 Who are the Watusi?
- 4 What happens if there is a tie in the high jump?
- 5 Who first 'flopped' in the high jump?

TIRED AND WEARY

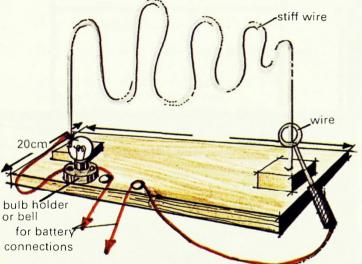
Athletes often have to fight tiredness.


The last lap of a race, the last mile of a marathon is a battle to beat weariness.

Are you as good when you are tired?

Here is one group's idea for testing tired hands.

You could make this and test your friends.







How well do they do?

Measure how far they can get without a fault.

You could also time how long they take.

You could make other rules to try to make the test better.

- Go back to the start if there is a fault.
- A five or ten point penalty if touch is made.

Test them again.

This time test tired hands.

You can use a wrist exerciser or a soft rubber ball to make hands tired.

Record your findings:

Name	Test when fresh	Test when tired

Mary Peters has been concentrating for several minutes to prepare for her next jump.

Your brain can also become tired.

Often we need to concentrate, give all our attention to the thing we are trying to do.

How hard is it to concentrate on more than one thing at a time?

Some people say that they can think better when there is some pop music playing.

Others say, 'Turn that noise off! I can't think!'

Can you test these ideas?

Set a task to be done:

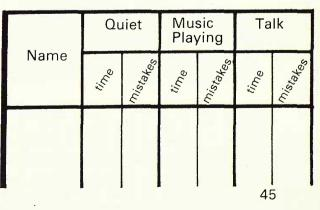
- 1 in a quiet place
- 2 with loud music playing
- 3 with lots of talk going on



The task could be:

- (a) hear, or be shown some figures, letters or words to be repeated
- (b) some sums to be done
- (c) a complicated drawing to be copied
 (d) a set of shapes that have to be matched
- (e) Kim's game (remembering objects on a tray).

Compare the results:





PUFFING AND BLOWING

Many athletes are fit people who have big lungs.

They need to breathe in lots of air.

How many times do you breathe in a minute?

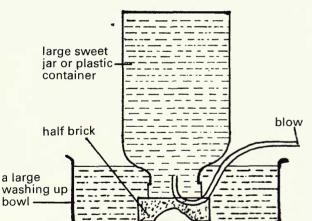
Does this alter after:

- walking
- running
- resting
- walking and then resting for two minutes
- running and then resting for two minutes?

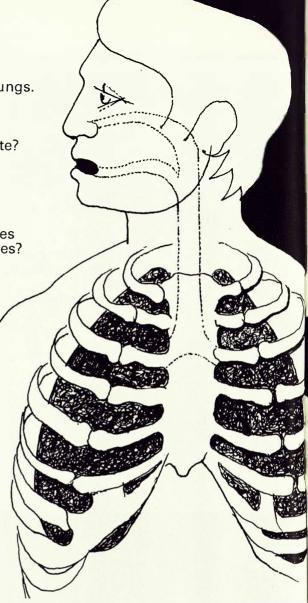
How big are your lungs?

Here is a way to find out:

- Fill a large jar or plastic water carrier with water. Cover the mouth with something flat and smooth (a piece of lino tile) and turn upside down.
- 2 Place in a bowl about half-filled with water. Stand on a half-brick remove mouth cover.



- 3 Poke a piece of tubing into the jar. The half-brick will help you do this.
- 4 Mark the water level (if not completely full).
- 5 Take a deep breath. Hold your nose.
- 6 Blow steadily (one lungful). Mark the jar again.
- 7 Measure the difference between the two marks.



Measure the size of your chest.

Make measurements for yourself and your friends.

Chest Measurement – Normal (a)	Chest Measurement – Expanded (b)	Difference (b) – (a)	Lung Size Measured
Do the larç lungs?	ome patterns gest chests h	ave the lar	gest

Is it the difference which is more important?

LIFT, THROW AND BALANCE

Lifting and throwing events test strength.

These are things used in throwing events. What are they?

Find the record throws for each of these.

Throwing is also an important part of the Pentathlon and the Decathlon. Name the five events of the Pentathlon.

Name the ten events of the Decathlon.

Gymnasts use their strength to lift themselves.

They use these. Name them.

Weightlifters measure their strength directly.

The test of their strength is measured by the number of kilograms they can lift.

Find out what is meant by 'snatch' and 'jerk'.

Balancing is as important as strength in all these sports.

SECTION SEVEN

THROWS, THROWING AND THROWERS



Throwing events can be dangerous. What are the safety rules for these events? Make up a safety code for throwing in a school sports.

Study world and Olympic records for the throwing events.

Do some countries seem to do well in these events?

Why should this be?

Does the path through the air make a difference to distance thrown?

It will **not** be safe to throw things for this experiment.

It would also be very difficult to measure the **angle of flight**.

This toy will be safe

The nose is made of rubber.


You will also be able to measure the angle easily.

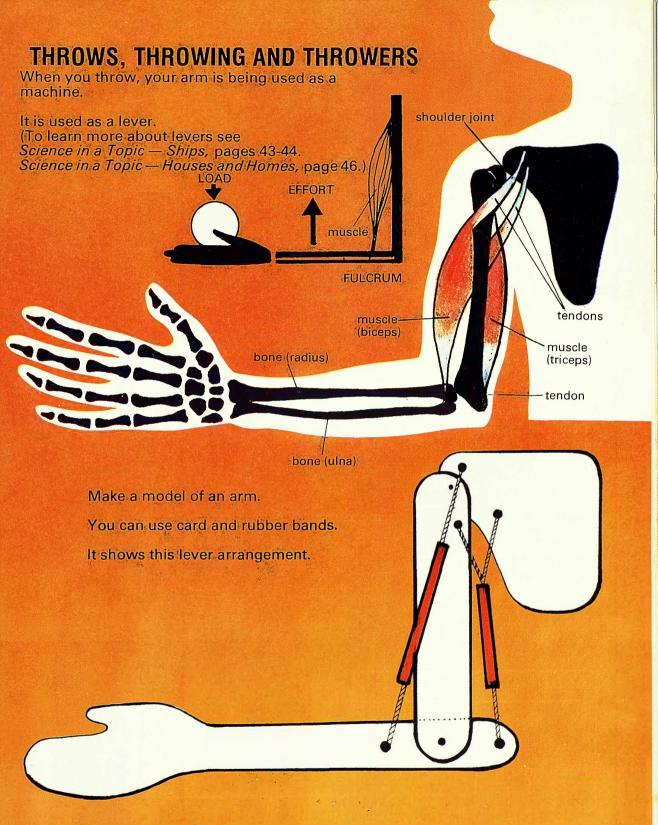
The spring will always fire with the same force. You may not always throw with the same force. The spring will help make a fair test.

Fire the rocket at different angles. Try three shots at each angle. Record how far it goes.

Firing angle	Distance							

Study the results of your experiment. It could help you and your friends to throw further.





On the next page you will find some more work about muscles and measuring muscle power.

MUSCLE POWER

How strong are you?

Your muscles control all your movements.

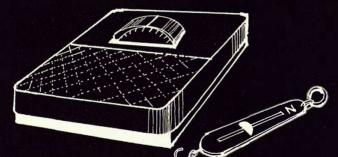
The muscle changes shape. This pulls the tendons. The tendons are fastened to the bones. The bones then move.

Find your muscles. Which one lifts the whole arm? Which one straightens the leg? Which one works the jaw? Which one raises the knee? Which one moves a finger?

Feel them at work. Feel them change shape. Describe these changes.

Try measuring muscle power. How hard can you push? How hard can you pull?

Pushes and pulls are forces. They are measured in newtons.

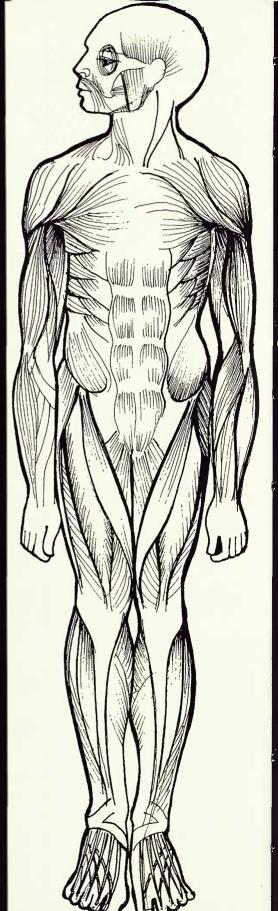


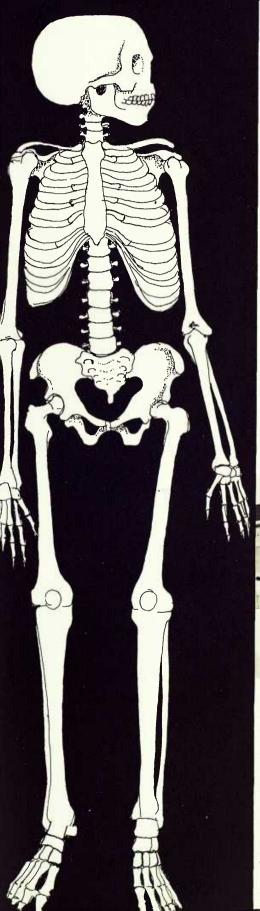
You can use:

(a) bathroom type scales(b) spring force meters.

Muscles Used	Force Measured
	•

Which muscles are particularly used in the lifting and throwing events?



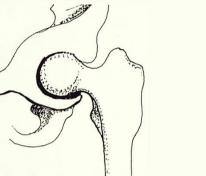


SKELETONS AND STRENGTH

Your body is built on a framework of bones. This is your skeleton.

Your skeleton gives your body, shape, strength and protection.

In sport you lift, turn, twist, swing, push and pull. Even everyday movements can be very complex. Your joints make these movements possible. There are ball and socket joints. There are hinge joints.





Draw round a friend who is lying flat on the floor. Mark where there are joints. Mark which kind they are.



Sometimes in sport bones break.

On pages 21, 22 and 23 of *Science in a Topic* — *Roads, Bridges and Tunnels* there are some experiments which will help you understand more about shape, size and strength.

You could also measure the strength of a bone. Use a chicken bone.

The apparatus on page 36 of *Science in a Topic* — *Houses and Homes* will be useful for this.

GYMNASTICS

Gymnasts need strength and balance.

This beam is only 10cm wide. Gymnasts twist and turn, jump and somersault on it.

Mark out the beam shape on the ground. It is 5m long and 10cm wide.

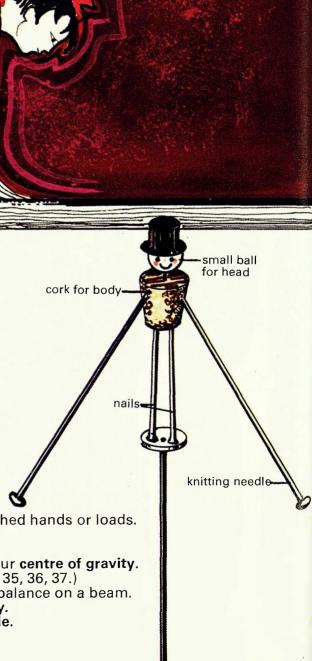
Walk along it with your arms held to your sides. Jump, land and balance on one foot. Look where your foot is. Would you have fallen off?

Do this again. This time have your arms outstretched.

Try again. This time hold a load in each hand (e.g. a plastic bottle full of sand).

Did these help your balance?





One way to balance is by moving outstretched hands or loads. The tight-rope walker uses this method.

Another way to help balance is to lower your **centre of gravity**. (See *Science in a Topic* — *Ships*, pages 34, 35, 36, 37.) Make a model 'gymnast' which can easily balance on a beam. This model has a very low **centre of gravity**. It is below the balance point. It is very **stable**. The wheels of sport can be driven by human muscle power.

They can also be powered by supercharged engines.

Roller skating, cycling and skateboarding are sports that use our skill and energy directly. The 'Tour de France' is a great cycle race.

- Find out who wears the yellow jersey
 - who is the 'king of the mountains'
 - who has the 'lanterne rouge'.

For which wheeled sport is the Isle of Man famous? Silverstone, Monaco, Indianapolis, The Paul Ricard and Le Mans are all famous motor racing circuits.

- Where are they?
- How long are they?
- Draw their shapes.

One of the most important rules of motor racing sets out the size of engine a car may have. The set of rules for a car in a particular race is known as the *formula*.

What are the rules for:

- Formula One
- Formula Two
- International Formula Three?

Other kinds of motor racing are:

- stock car
- rally
- dragster

– karting

Collect pictures of cars used in all these events. Make a display of these

CTION EIGH

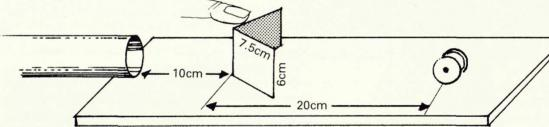
CYCLING

In some cycle racing pacing is allowed. Sometimes the pacer is another cyclist. The pacer can also be a motor cyclist. This means the racing cyclist gets in close behind the pacer. He is then in a slipstream. Try this experiment to understand what. happens. Use a plastic cotton reel or film canister to represent the cyclist. Use a piece of card 15cm \times 6cm folded in half to represent the pacer. We cannot easily watch the cyclist move through the air. It is much easier to make the air rush past the cyclist.

Use a hair dryer to make the 'rushing wind'.

Set up like this.

Hold (finger).

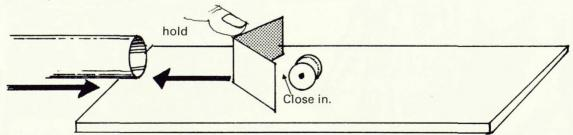


Start at 20cm.

Place the 'cyclist' at points – gradually 1cm nearer the 'pacer'. Record what happens.

Now set up like this.

Slowly move the 'pacer' towards the 'rushing wind'.



Try to imagine and then draw the pattern of the air moving round 'pacer' and 'cyclist'.

These observations should help you understand about 'slipstreaming'. There is further work about cycling in *Science in a Topic* — *Moving on Land*, pages 30 and 32.

You could try different sized 'pacers'.

54

MOTOR RACING

With the invention of the motor car a new sport was born.

Races could be faster than ever before. Science has helped the sport of motor racing.

Look at these pictures of early and modern racing cars.

Notice:

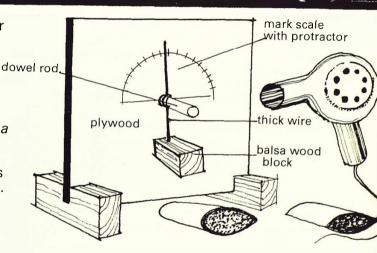
- 1 how the shape has changed
- 2 the change in the size and shape of the wheels and tyres
- 3 that the modern body is slung much lower down.
- 4 the aerofoil wing shape on the modern car.

Experiment to find the reasons for these changes.

1 The Shape – Streamlining

There is some work on this in Science in a Topic — In the Air pages 40 and 41, and in Science in a Topic — Moving on Land page 35.


Here is another way to test shapes in the air and *measure* differences.



2/3 The Wheels and Body Position

Experiment with models. Use model racing cars and ordinary model cars.

Find out how the low-slung, wide axles help stability. Find the 'topple over' point. Also try a model bus.

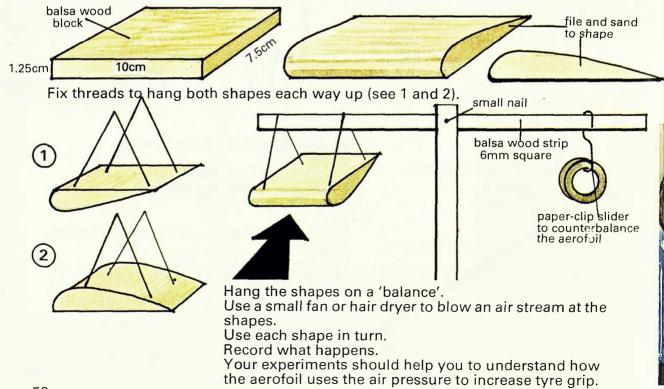


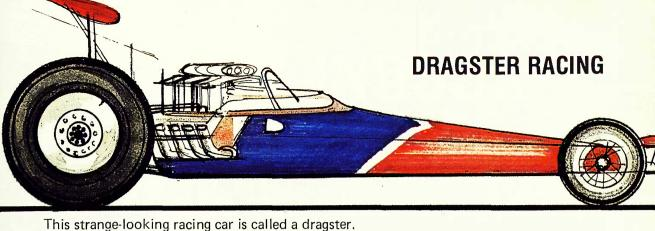
4 The Aerofoil Wing Shape

A racing car's performance depends very much on how the tyres grip the road surface.

They could use extra weights to help push down and gain grip. (Why is this not such a good idea?)

Make two aerofoil shapes to experiment with.





From a standing start it travels for 405m (a quarter of a mile). Drivers race to see who can do this in the shortest time.

> spring clothes pegs

You could try some model dragster racing. For your power, use a single rubber band. Here is one model. Wind the rubber band round the front axle and then release your car.

balsa wood

rubber band

rubber band

25cm

Meccano wheels



Friends could try other ideas. Who can get their 'dragster' to travel furthest – fastest using the single rubber band? Here is an idea this group used.

ROLLER SKATING

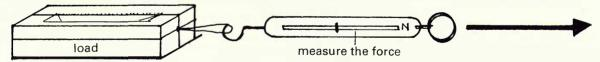
There are speed roller skating events for men, women and relay teams. There are also dance events for roller skaters. The rules are very similar to those for ice skating.

A Roller Derby is a speed event in which competitors are allowed to push and charge.

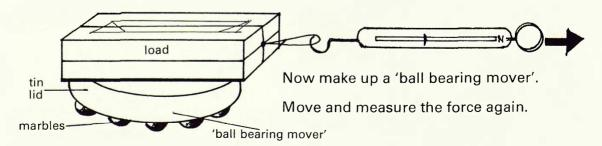
A roller skate is a very fine piece of engineering.

Ball bearings are used to make the wheels move more easily. Try these experiments.


Move a load (a brick, a tin of sand) over a hard surface by just pulling.



Measure the force needed to make it move.



Experiment further to find if the number of marbles under the tin makes any difference. Are big marbles better than small ones for a ball bearing mover?



INDOOR GAMES

There are hundreds of different indoor games. Čan you think of twenty-five?

Here are some you may not know:

- Backgammon
 Nine Man's Morris
 - Go

30

21.0

59

- Mancala
- Halma.

Find out about these games.

Sort your list into different sets and sub-sets.

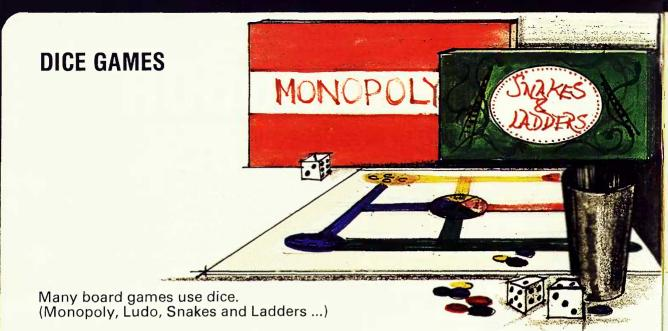
Here are some suggestions:

- board games
- card games
- dice games
- word games
- games of position
- race games

38

18


- games of skill
- games of luck
- games of both luck and skill
- games for two players only.



In some games you need a double six before you can start. Have you tried and tried to get a double six while the others are racing on?

What are the chances of throwing a double six?

Here is a chart that shows the possible scores when throwing two dice.



- 1 How many ways can you score five?
- 2 How many ways can you score ten?
- 3 Which score is the most common?
- 4 What is the total number of ways of scorina?

The chance of something happening is said like this: one in two-one in six-one in a hundred. This means that for two (or six or one

- hundred) happenings one thing is likely to turn up.
- 1 If a coin is tossed, what is the chance of it falling 'heads'?
- 2 If one die is thrown, what is the chance of scoring three?
- 3 What is the chance of cutting the queen of spades in a pack of cards?
- 4 What is the chance of cutting an ace?
- 4 tour in titty-two
 - 3 one in titty-two XIS UI ƏUO 7

(= one in thirteen)

OWT IN SHORE I

60

Toss a coin. It lands heads. If you toss again will it be tails?

Toss a coin a lot of times. Is it more sensible to think that about half will be heads?

Throw a die six times. Will you score a one, a two, a three, a four, a five and a six?

Throw two dice lots of times. Add the two scores together each time. Is it now more sensible to think there will be more sevens than double ones and double sixes?

Throw two dice lots of times. (Perhaps friends can help.)

Compare your results with the chart opposite.

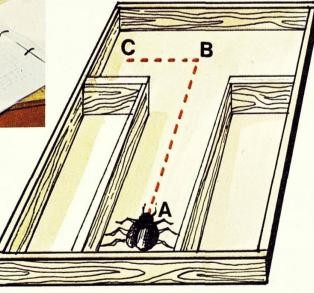


DICE GAMES

We must think about **chance** when working in a scientific way. We must ask ourselves:

- is the result of the experiment the truth?
- is it just a chance happening?

Here is an example.



A beetle is put at A.

It walks to B.

It turns left to C.

Result – the beetle turned left. (True).


From this experiment can you say: 'Beetles always turn left'?

As with all experiments you need to repeat it many times before you could be sure it was not just – **chance**.

WORD GAMES

Lexicon, Kan-U-Go and Scrabble are word-making games.

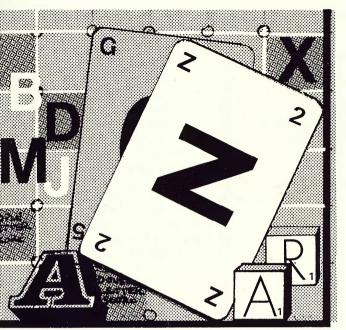
Scrabble uses one hundred letter tiles. There are more of some letters than others. The number of each is as follows.



Why are the letters shared out like this? Have the manufacturers been 'scientific'? Research with letter counts. Choose a page from a book. Count how many times each letter is used.

	4	B	С	D	E	F	G	H	1	J	K	L	Μ	Ν	0	Ρ	Q	R	S	T	U	V	W	X	Y	Ζ
Γ				-																						
																										-
																						}				
															•	4			2		•	~			2	
					our ne r				lett	er ti	les	Scr	abb	le		-			-			-	D	-	_	
		us Is		re a	pat	tter	n?								Ε	-1		F -	• 4	. (G-	2	Η	- 4	4	
								l he	lp c	om	par	sor	٦.		L	-1		J -	- 8	ł	(-	5	L	- 1	1	
								sco	ores	for	ead	ch le	ette	r.	Μ	-3	3	N-	-1	()-	1	Ρ	- (3	
		Lo	ok a	at y		lett	ter o	ou														-	Т			
		ls	the	re a	pat	ter	n he	ere?								-1							X			
																- i		_	-	-	v -	4	Λ		5	
															Y	-4	-	Z -	- 1()						

WORD GAMES



These games are played all over the world.


Will the number of letters have to be altered for sale in France? Get a copy of something printed in another language. Look at more than one language. Check these for letter counts.

Compare again with your Scrabble numbers.

Do the other word games have a pattern that matches your letter count?

A scientific letter count is used for these

- a printing set
- the Morse code
- rub-down letters
- a typewriter key board
- How is the letter count used?



Here is a secret message. You should be able to break the code. Find the figure that occurs most often. Your letter count will tell you which letter occurs most often. Match them. If you then have a three letter word ending in 'e' or starting with 'a' you should be able to guess what it will be. Start putting these letters in place of the figures.

6.9.10.18.4.9.2, 23.20, 24.22.9, 23.26, 23.13.10.6.26.9, 24.10.25.26.14, 7.26.15.15.26.13.14, 22.13.26, 15.3.22.15. 14.10.8.26, 15.3.22.9, 10.15.3.26.13.14, 15.3.26, 16.14.26.25, 8.10.13.26, 7.26.15.15.26.13.14, 15.3.22.15, 22.13.26, 16.14.26.25, 22, 7.10.15, 4.9, 11.16.15, 4.9.15.10, 11.7.22.24.26, 15.3.26, 24.22.9, 23.26, 8.26.14.14.22.2.26, 22.9.25, 15.3.4.14, 8.26.14.14.22.2.26, 22.9.25, 15.3.4.14, 24.22.9, 23.26, 15.3.26, 23.26.2.4.9.9.4.9.2, 10.1, 23.13.26.22.6.4.9.2, 15.3.26, 24.10.25.26. 15.3.26,



aTopic in do not know if you had realised. but each Science Book. the of SCIENTIST FAMOUS ൽ - has Books н

eg.

BRUNEL. I.K. ON LAND - ISAAC NEWTON. THOMAS EDISON - SIR WILLIAM PERKIN - TUNNELS -FRANKLIN - MICHAEL FARADAY. LOUIS PASTEUR LORD KELVIN. AND BEN I ROADS BRIDGES ł COMMUNICATION -IN THE AIR ł CLOTHES FOOD -DNING HOUSES SHIPS

the GREAT SCIENTIST OF SPORTS AND GAMES

is featured on page 13.

ns. 1s Ltd.

A

496.67

donald Educational. ary of Sport, Macdonald

Sport, Macdonald

al.

Macdonald Educational. ry of Sport, Macdonald

Elia, J.

orld Histories' series, Hulton


herland, Ward Lock Ltd.

is, Faber and Faber

uperlatives.

e Press for their help in 11 (top), 34, 40, 42, t. Paul's C of E .ge 18.

SOME BOOKS THAT WILL HELP YOU



Science in a Topic - SPORTS AND GAMES ISBN 0 7175 0885 4